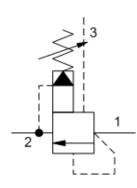
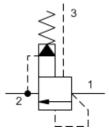
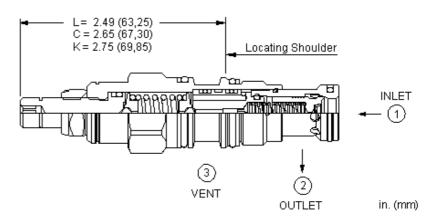


sunhydraulics.com/model/RVCS







Ventable, pilot-operated, balanced-poppet relief cartridges are normally closed pressure regulating valves. When the pressure at the inlet (port 1) reaches the valve setting, the valve starts to open to tank (port 2), throttling flow to regulate the pressure. They provide a vent port (port 3) that connects between the main piston and pilot stage to provide for remote control by other pilot or 2-way valves. These valves are accurate, have low pressure rise vs. flow, they are smooth and quiet, and are moderately fast.

## **TECHNICAL DATA**

NOTE: DATA MAY VARY BY CONFIGURATION. SEE CONFIGURATION SECTION.

Factory Pressure Settings Established at	15 L/min.
Maximum Operating Pressure	350 bar
Control Pilot Flow	0,11 - 0,16 L/min.
Maximum Valve Leakage at Reseat	0,7 cc/min.
Response Time - Typical	2 ms
Adjustment - No. of CW Turns from Min. to Max. setting	5
Locknut Hex Size	15 mm
Locknut Torque	9 - 10 Nm
Seal kit - Cartridge	Buna: 990611007
Seal kit - Cartridge	Viton: 990611006

## **CONFIGURATION OPTIONS**

## Model Code Example: RVCSLAN

CONTROL	(L)	ADJUSTMENT RANGE (A)	) (	SEAL MATERIAL	(N)	MATERIAL/COATING
L Standard Screw Adjustment		A 100 - 3000 psi (7 - 210 bar), 1000 psi		N Buna-N		Standard Material/Coating
C Tamper Resistant - Factory Set		(70 bar) Standard Setting	1	E EPDM		/AP Stainless Steel, Passivated
K Handknob		<b>B</b> 50 - 1500 psi (3,5 - 105 bar), 1000 psi (70 bar) Standard Setting		V Viton		/LH Mild Steel, Zinc-Nickel
		<b>C</b> 150 - 6000 psi (10,5 - 420 bar), 1000 psi (70 bar) Standard Setting				
		N 60 900 pei (4 55 ber) 400 pei (29				

- N 60 800 psi (4 55 bar), 400 psi (28 bar) Standard Setting
- Q 60 400 psi (4 28 bar), 200 psi (14 bar) Standard Setting
- W 150 4500 psi (10,5 315 bar), 1000 psi (70 bar) Standard Setting