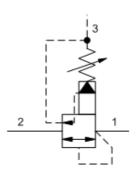
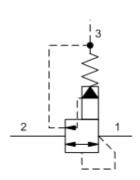
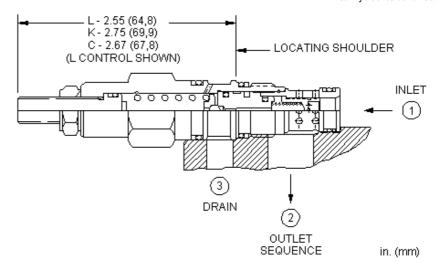
CAPACITY: 30 L/min. / CAVITY: T-163A



sunhydraulics.com/model/SQBB







Kick-down sequence valves will kick completely open and remain open once the pressure at the inlet (port 1) exceeds the valve setting, creating an unrestricted flow path from port 1 to port 2 (sequence). The pressure setting at port 1 is relative to the drain (port 3). The valve remains open as long as the pressure at port 1 exceeds the pressure at port 2. To reset the valve, pressure at port 1 must fall below the setting of the valve, flow from port 1 to port 2 must cease, and pressure at port 2 must be equal to or greater than the pressure at port 1.

TECHNICAL DATA

NOTE: DATA MAY VARY BY CONFIGURATION. SEE CONFIGURATION SECTION.

Factory Pressure Settings Established at	Kick down point
Maximum Operating Pressure	350 bar
Maximum Valve Leakage at 110 SUS (24 cSt)	30 cc/min.
Response Time - Typical	25 ms
Adjustment - No. of CW Turns from Min. to Max. setting	5
Locknut Hex Size	15 mm
Locknut Torque	9 - 10 Nm
Seal kit - Cartridge	Buna: 990163007
Seal kit - Cartridge	Polyurethane: 990163002
Seal kit - Cartridge	Viton: 990163006

CONFIGURATION OPTIONS

Model Code Example: SQBBLAN

CONTROL (L) ADJUSTMENT RANGE (A) SEAL MATERIAL (I

Standard Screw Adjustment

- C Tamper Resistant Factory Set
- **K** Handknob

- A 75 3000 psi (5 210 bar), 1000 psi (70 bar) Standard Setting
- **B** 75 1500 psi (5 105 bar), 1000 psi (70 bar) Standard Setting
- **C** 75 6000 psi (5 420 bar), 1000 psi (70 bar) Standard Setting
- **N** 75 800 psi (5 55 bar), 400 psi (28 bar) Standard Setting
- **Q** 75 400 psi (5 28 bar), 200 psi (14 bar) Standard Setting
- **W** 75 4500 psi (5 315 bar), 1000 psi (70 bar) Standard Setting

N Buna-N V Viton

© 2019 Sun Hydraulics