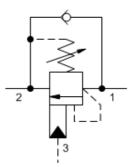
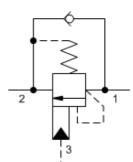


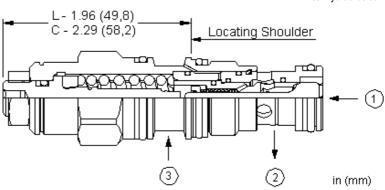
sunhydraulics.com/model/CBBC



3-Port Non-vented



3-Port Non-vented, Fixed Setting



Counterbalance valves with pilot assist are meant to control an overrunning load. The check valve allows free flow from the directional valve (port 2) to the load (port 1) while a direct-acting, pilot-assisted relief valve controls flow from port 1 to port 2. Pilot assist at port 3 lowers the effective setting of the relief valve at a rate determined by the pilot ratio.

Other names for this valve include motion control valve and over-center valve.

#### **TECHNICAL DATA**

NOTE: DATA MAY VARY BY CONFIGURATION. SEE CONFIGURATION SECTION.

Pilot Ratio	3:1
Maximum Recommended Load Pressure at Maximum Setting	215 bar
Maximum Setting	280 bar
Factory Pressure Settings Established at	30 cc/min.
Maximum Valve Leakage at Reseat	0,3 cc/min.
Adjustment - No. of CCW Turns from Min. to Max. Setting	3.75
Reseat	>85% of setting
Locknut Hex Size	15 mm
Locknut Torque	9 - 10 Nm
Seal kit - Cartridge	Buna: 990011007
Seal kit - Cartridge	EPDM: 990011014
Seal kit - Cartridge	Polyurethane: 990011002
Seal kit - Cartridge	Viton: 990011006

#### **CONFIGURATION OPTIONS**

### Model Code Example: CBBCLHN

#### CONTROL

L Standard Screw Adjustment

- C Tamper Resistant Factory Set
- H 1000 4000 psi w/25 psi Check (70 280 bar w/ 1,7 bar Check), 3000 psi (210 bar) Standard Setting

(L) FUNCTIONAL SETTING RANGE

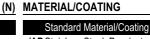
- A 1000 4000 psi w/4 psi Check (70 -280 bar w/ 0,3 bar Check), 3000 psi (210 bar) Standard Setting
- B 400 1500 psi w/4 psi Check (28 105 bar w/ 0,3 bar Check), 1000 psi (70 bar) Standard Setting

I 400 - 1500 psi w/25 psi Check (28 -105 bar w/ 1,7 bar Check), 1000 psi (70 bar) Standard Setting

# (H) SEAL MATERIAL - N Buna-N

## E EPDM

## V Viton



/AP Stainless Steel, Passivated /LH Mild Steel, Zinc-Nickel